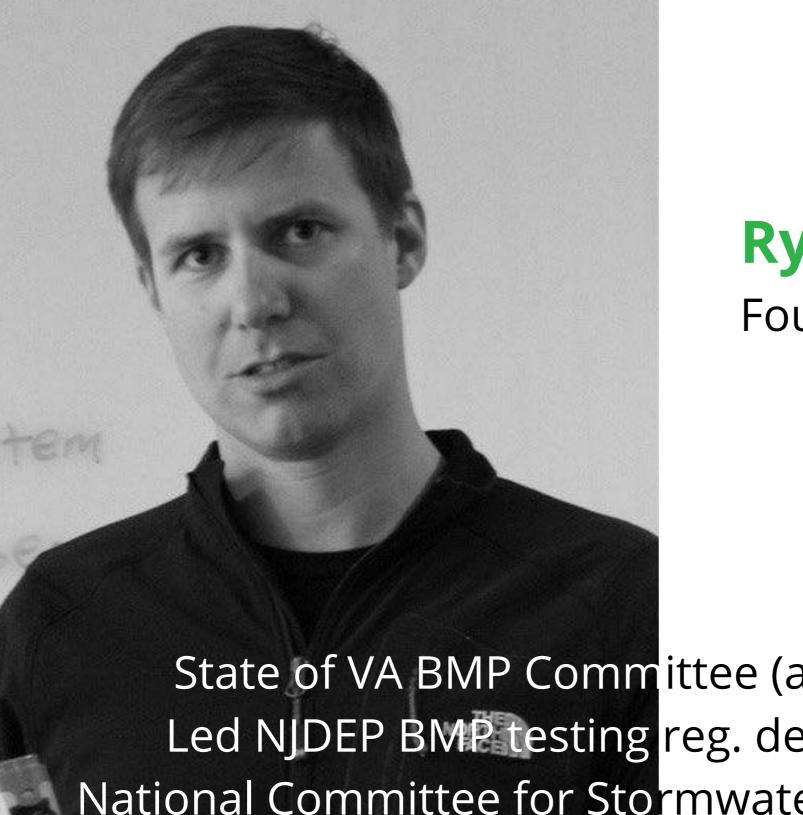
Industrial Stormwater Annual Report & Level 2 Countdown





#### **Ryan Janoch, PE** Founder of Mapistry

State of VA BMP Committee (appointed) Led NJDEP BMP testing reg. development National Committee for Stormwater BMPs w/ EPA





#### **Rebecca Greenwood**

#### California Water Board



# **ABOUT MAPISTRY**

- Intuitive cloud-based platform and mobile app makes compliance painless
- Provides 24/7 visibility into compliance health from inspections to sampling, and discharge reporting
- Effortlessly record, manage, and analyze inspection data in real-time

Simplifying

stormwater

compliance

 Quickly and easily create site maps of all your facility locations



#### mapistry

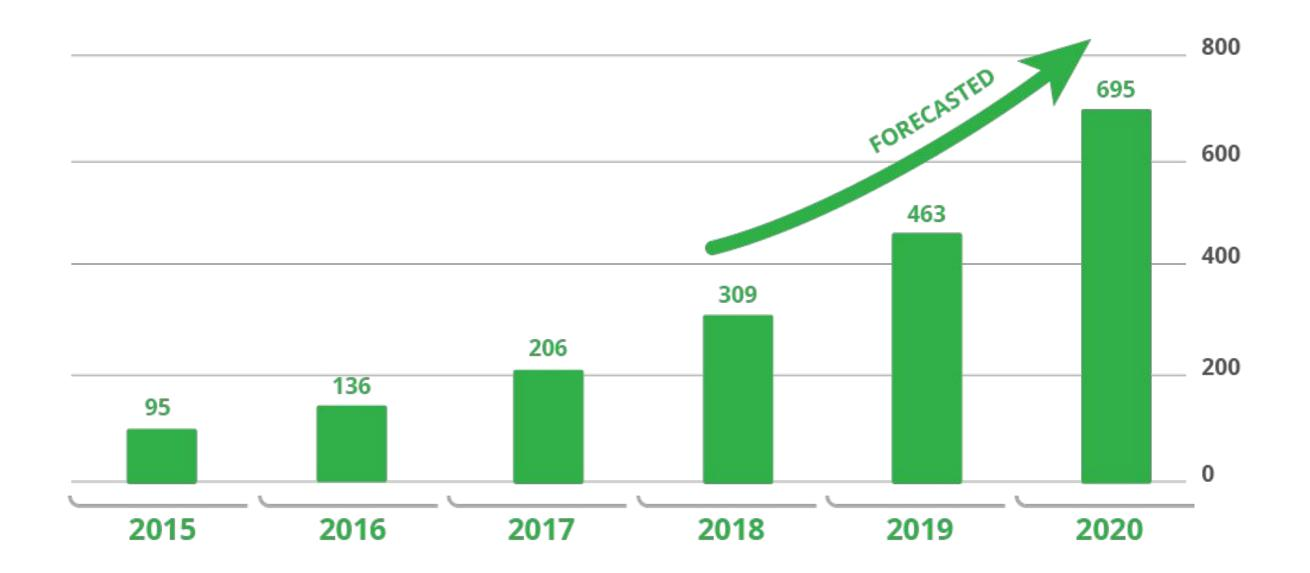
# MAPISTRY SOLUTION

STORMWATER EDUCATION ENVIRONMENTAL COMPLIANCE PLATFORM

SUBJECT MATTER
EXPERTS



#### **Number of Lawsuits Filed**



M mapistry

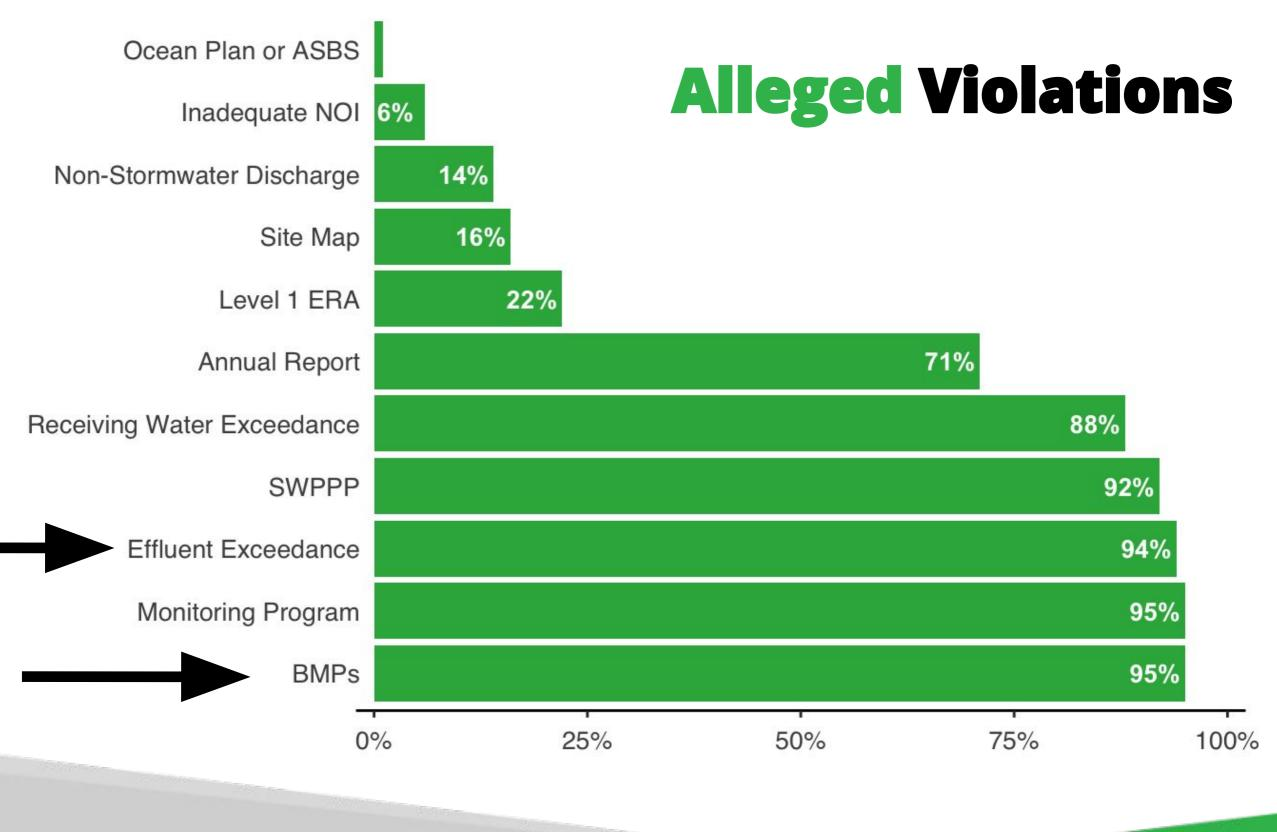
## What makes a company a target?



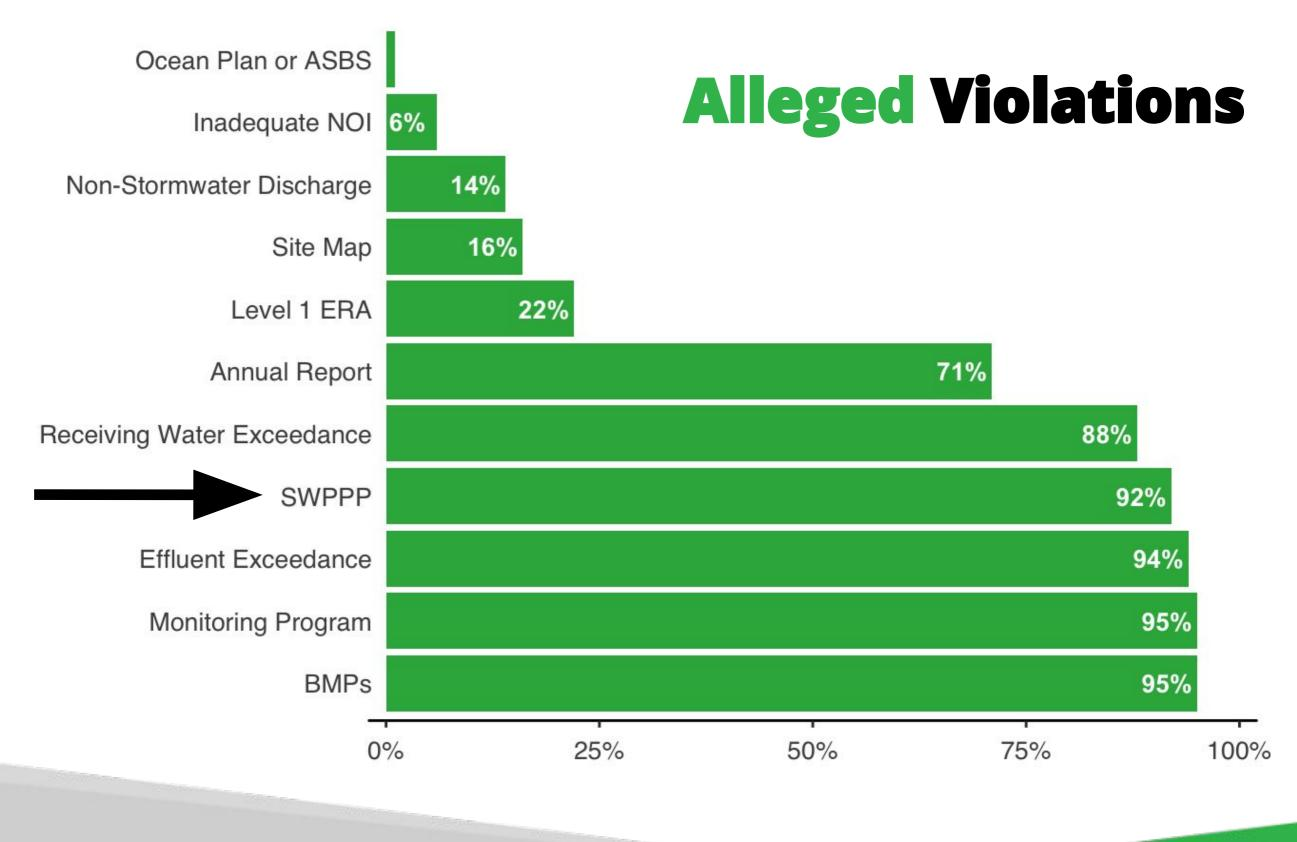
# #1 Issue

Not having an organized stormwater program





M mapistry





### LITIGATION PREVENTION WHAT EVERY COMPANY SHOULD BE DOING

- ✓ Be proactive with issues/exceedances
- Build a world-class stormwater program
- Leverage technology to fight back



# END OF YEAR TIMELINE

ANNUAL EVALUATION BY 6/30

ANNUAL REPORT BY 7/15

SWPPP UPDATES 90 DAYS



## SITE EVALUATION

#### Site Inspection

*	Indicate	s requ	ired	field
---	----------	--------	------	-------

#### Industrial Areas Inspection \*

Was an inspection of all areas of industrial activity and associated potential pollutant sources for evidence of, or the potential for, pollutants entering the storm water conveyance system done?

#### Yes

#### Additional Potential Pollutants \*

Any potential pollutants or industrial activities identified that are not in the SWPPP?

v

v

No

#### No Exposure Drainage Areas

Was an inspection of all areas of industrial activity and associated potential pollutant sources for evidence of, or the potential for, pollutants entering the storm water conveyance system done?

Ŧ

π.

N/A

#### No Exposure Drainage Areas Continued

Have these drainage areas remained unexposed to industrial activities?

Skip Done



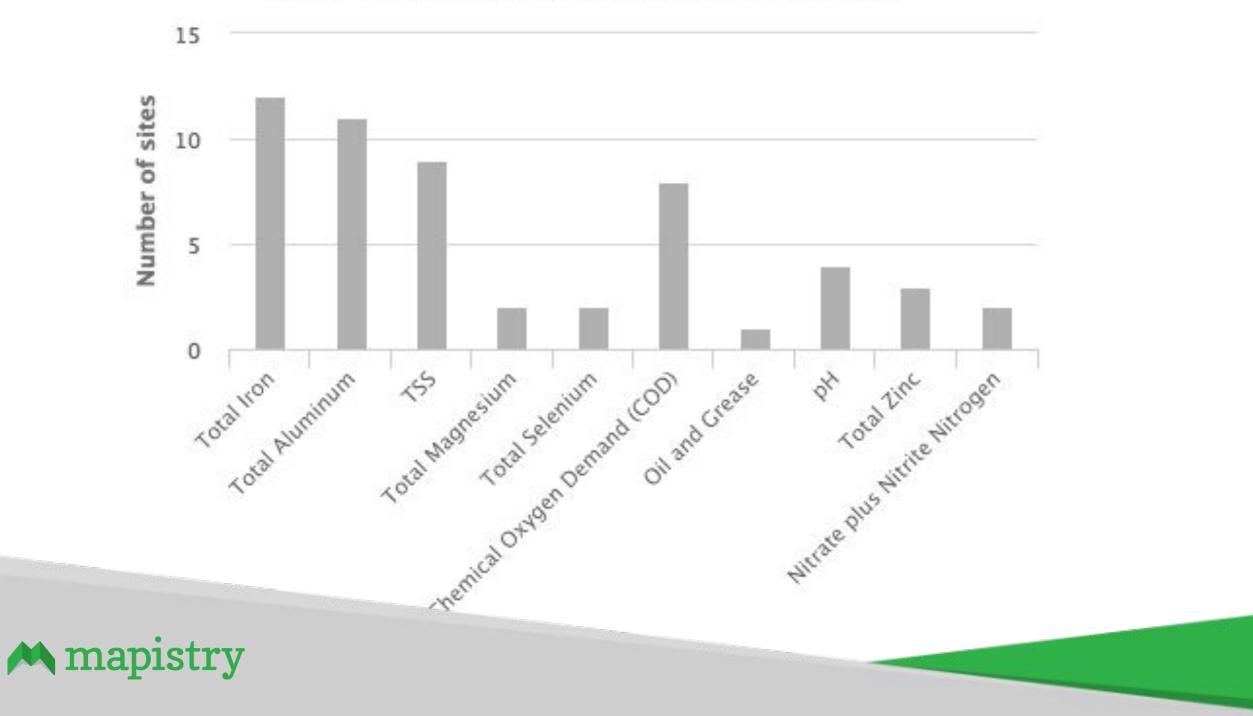
# **SWPPP UPDATE**

29 chars left			
Trash & Debris Pl	lckup		
BMP Description	• @		
165 chars left			
Daily debris pick	up around the yard		
BMP Pollutant Re	duction * 🕜		
Select all that apply a	nd/or enter your own ar	nswers.	
95 chars left			
×trash			
		2	
Frequency of BMF	P Implementation (		
and the second second second	Pimplementation (		
Select an option.	Pimplementation (	-	
Frequency of BMF Select an option. daily	Pimplementation (		
Select an option.	ndustrial Activity *	•	
Select an option.		•	
Select an option. daily BMP Associated I	ndustrial Activity *	•	
Select an option. daily BMP Associated I 80 chars left	ndustrial Activity *	•	
Select an option. daily BMP Associated I 80 chars left Recycling activiti	ndustrial Activity *	•	
Select an option. daily BMP Associated I 80 chars left Recycling activiti	ndustrial Activity *	•	



# MAPISTRY SOFTWARE ANALYSIS

Sites with High Risk Sampling Results



# KNOW BEFORE THE END

#### CA - Berkeley 🕑

2120 University Ave, Berkeley, CA 94704 If

Environmental Compliance

Users

#### Site Summary Jul 01, 2017 to Jun 30, 2018

Current Stormwater Status Level 2 Oil and Grease Baseline pH Level 2 Total Copper Level 1 Total Zinc

 Baseline Total Suspended Solids (TSS) Stormwater Exceedances pH: Instantaneous Exceedance Total Copper: Average Trending Over NAL



## **EXCEEDANCE RESPONSE** Level 1 TIMELINE

- ✓ Site evaluation (QISP) by 10/1
- ✓ Level 1 Report by 1/1 (QISP)
- Implement BMPs and update SWPPP



## **EXCEEDANCE RESPONSE** Level 2 TIMELINE

- ✓ Level 2 Action Plan **by 1/1 (QISP)**
- Level 2 Technical Report by 1 year after Action Plan
- ✓ Level 2 Extension 6 months



# LEVEL 2 OPTIONS

NON-INDUSTRIAL SOURCE NATURAL BACKGROUND BMP DEMONSTRATION



### **LEVEL 2 QUESTION** General Advice

Any advice to companies that are in Level 2 that have been collecting data for their Technical Reports?



### **LEVEL 2 QUESTION** Non-Industrial and Natural Background

What is likely to be the biggest hurdle for companies to prove non-industrial or natural background sources?



### **LEVEL 2 QUESTION** Technical Reports

Can Technical Reports be submitted now or should a

company wait until the Fall?



### **LEVEL 2 QUESTION** Back to Baseline

How does it work going back to baseline, if a company submitted an Action Plan last year and has since collected 4 QSE samples below NALs?

Are they automatically going to go back to Baseline status?



### **LEVEL 2 QUESTION** Advanced BMPs

Is it enough to just increase sweeping and housekeeping in Level 2 or should companies be looking at advanced BMPs, such as containment and treatment systems?





#### 510-984-3332 INFO@MAPISTRY.COM



# WHERE MAPISTRY CAN HELP

#### STORMWATER EDUCATION

- ✓ On-site staff training
- ✓ E-learning platform
- ✓ Manager workshop(s)

#### ENVIRONMENTAL COMPLIANCE PLATFORM

- / SWPPP builder
- Site map updates
- Mobile inspections
- Rain logging & alerts

#### SUBJECT MATTER EXPERTS

- BMP/Program review
- Litigation support
- ✓ Exceedance reports

